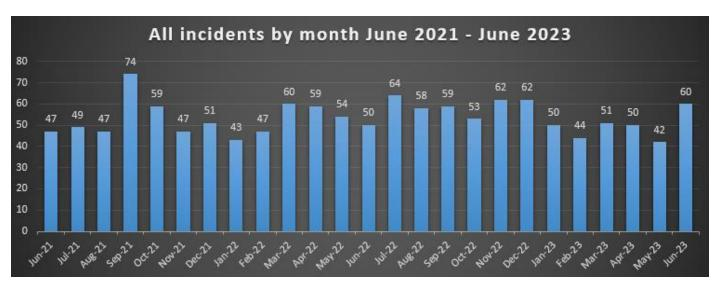
June 2023

This report reflects incidents as reported by our team, reported by members of the public to our 24-hour control room or reported via the Obs WhatsApp groups.

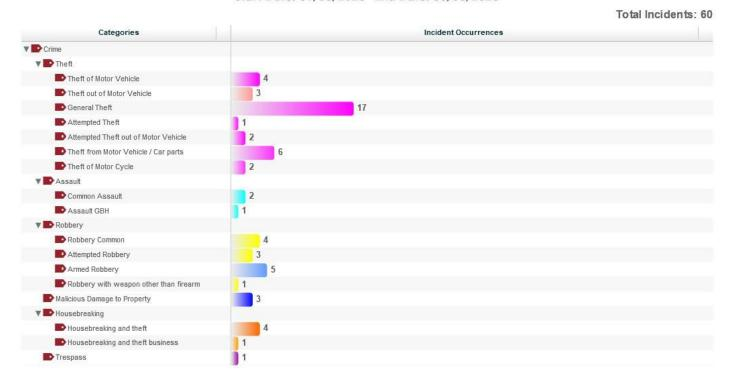
PLEASE CALL OUR CONTROL ROOM ON 021 447 1066 OR WHATSAPP US ON 074 636 9933 TO REPORT INCIDENTS



The above graph reflects the total reported incidents per month since June 2021.

For the period, 1-30 June 2023 there were 60 incidents reported.

SUMMARY:



June 2023

Thefts recorded the highest number of incidents (35) broken down as follows –theft of motor vehicle (4), theft out of motor vehicle (3), general theft (17), attempted theft (1), attempted theft out of motor vehicle (2), theft of car parts (6), theft of motor cycle (2).

Other reported crimes were robberies / muggings (10), attempted muggings (3), burglary (5), malicious damage to property (3), and trespass (1).

Proactive engagement (e.g. reports of suspicious activity / persons / vehicles) from the community went slightly up compared to the previous month (40 reports, 2 more received by the Control Room during May 2023).

The OBSID public safety team have to inform owners or residents of unlocked vehicles, open doors, and open garages or premises gates. OBSID's public safety team recorded 314 proactive incidents this month.

PROACTIVE BY SITE:



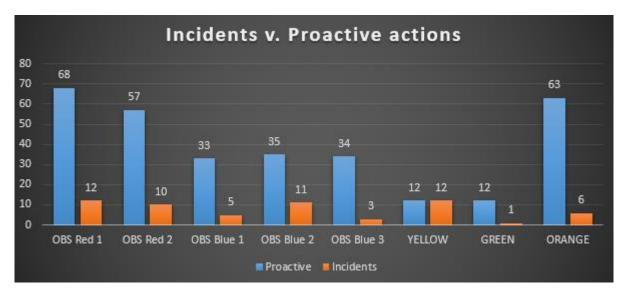
Start Date: 01/06/2023 End Date: 30/06/2023

BY CATEGORIES:

Start Date: 01/06/2023 End Date: 30/06/2023

Total Incidents: 314 Categories Incident Occurrences V Pro-active Actions Dpen gates 186 Dopen Garage Doors 8 59 Dunlocked Vehicles 13 Den Window 7 Dopen Door found Vehicle Lights Left On 19 Visible Valuables left inside Vehicles 22

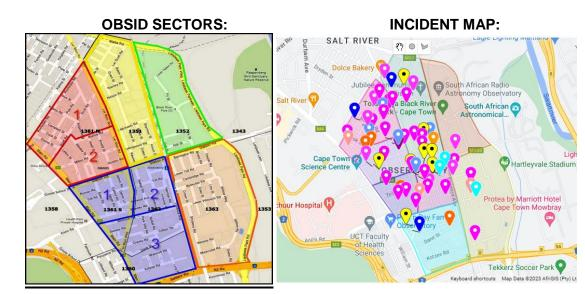
June 2023



INCIDENTS V. PROACTIVE ACTIONS BY THE PUBLIC SAFETY OFFICERS:

OBSID public safety personnel supported SAPS in 3 arrests during the month of June 2023.

- 03 June 2023 Cnr Norfolk & Lower Main Road, malicious damage to property
- 12 June 2023 Kimberley Road, attempted theft out of motor vehicle
- 28 June 2023 Arnold Street, warrant of arrest (theft)



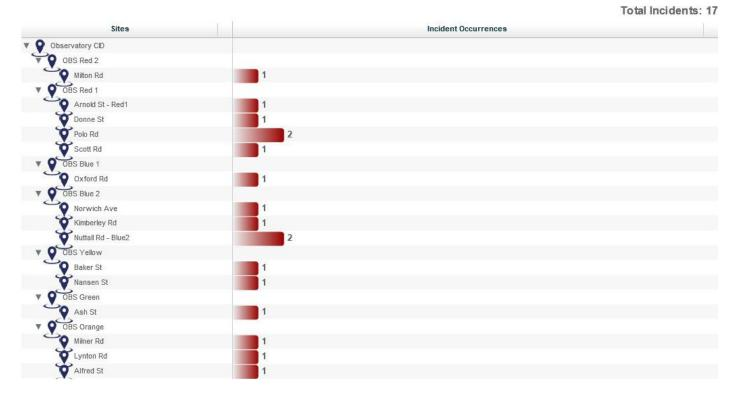
TOTAL INCIDENTS BY CATEGORY AND MAP:

June 2023

INCIDENTS OF CONCERN:

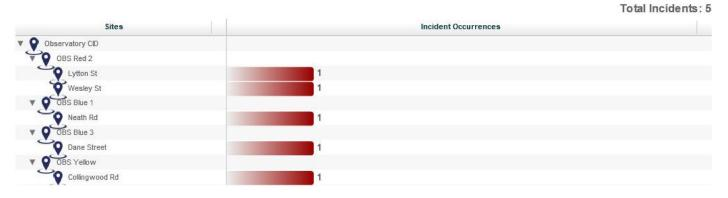
The below graphs indicates the amount and locations of housebreakings, muggings and vehicle related incidents:

• Vehicle related theft (17) (theft of motor vehicle, theft out of motor vehicle, theft of car parts and attempted theft out of motor vehicle);



Start Date: 01/06/2023 End Date: 30/06/2023

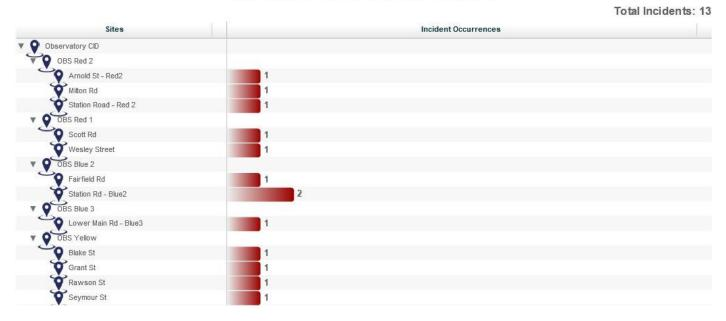
• Housebreaking (5) (burglaries residential, business and attempts);



June 2023

• Robbery (13) (muggings, robbery with a weapon other than a firearm and armed robbery);

Start Date: 01/06/2023 End Date: 30/06/2023



SUMMARY OF ACTIVE PERIODS FOR THE MONTH:

Highest incident periods: (33) incidents were reported as occurring during the week (Monday to Thursday) and (27) incidents over the weekend (Friday to Sunday).

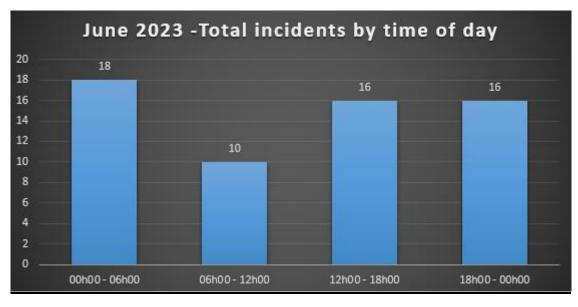
The high number of late reports makes it difficult to accurately determine when incidents occurred – however it appears as if the majority of incidents took place between 18h00 – 06h00.

INCIDENTS BY DAY:



June 2023

INCIDENTS BY TIMES OF DAY (AS REPORTED):



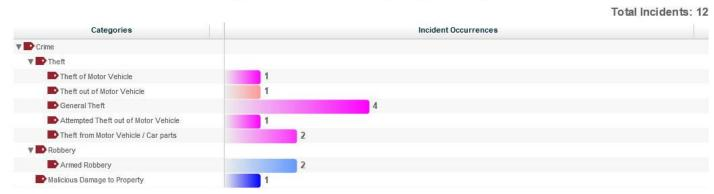
INCIDENTS BY SECTOR:

Start Date: 01/06/2023 End Date: 30/06/2023

		Total Incidents: 60
Sites	Incident Occurren	nces
V 💡 Observatory CID		
OBS Red 2	10	
OBS Red 1	12	
OBS Blue 1	5	
OBS Blue 2	11	
OBS Blue 3	3	
▶ ♥ OBS Yellow	12	
• OBS Green	1	
OBS Orange	6	

Sector analyses:

 OBS Red 1, recorded 12 incidents (11) reported the previous month – 68 proactive actions had to be conducted in this area:



June 2023

• OBS Red 2, recorded 10 incidents (7) reported the previous month – 57 proactive actions had to be conducted in this area:

Start Date: 01/06/2023 End Date: 30/06/2023

				Total Incidents: 10
Categories			Incident Occurrences	
V Crime				
Theft				
General Theft		3		
Theft from Motor Vehicle / Car parts	1			
Robbery				
Attempted Robbery	1			
Armed Robbery	1			
Robbery with weapon other than firearm	1			
V Bousebreaking				
Housebreaking and theft		2		
Trespass	1			

• Blue 1, recorded 5 incidents (2) reported the previous month – 33 proactive actions had to be conducted in this area:

Start Date:	01/06/2023	End Date:	30/06/2023
-------------	------------	-----------	------------

	Total Incidents: 5		
Categories	Incident Occurrences		
Crime			
Theft			
Theft of Motor Vehicle	1		
Beneral Theft	3		
V Dusebreaking			
Housebreaking and theft	1		

• Blue 2, recorded 11 incidents (7) reported the previous month – 35 proactive actions had to be conducted in this area:

			Total Incidents: 1
Categories		Incident Occurrences	
V Crime			
Theft			
Theft of Motor Vehicle	1		
Theft out of Motor Vehicle	1		
General Theft	2		
Attempted Theft out of Motor Vehicle	1		
Theft of Motor Cycle	1		
V DAssault			
Common Assault	1		
Assault GBH	1		
Robbery			
Robbery Common	1		
Attempted Robbery	1		
Armed Robbery	1		

Start Date: 01/06/2023 End Date: 30/06/2023

-

June 2023

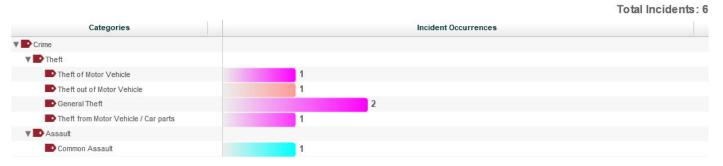
• Blue 3, recorded 3 incidents (4) reported the previous month – 34 proactive actions had to be conducted in this area:

Start Date: 01/06/2023 End Date: 30/06/2023

	Total Incide	nts:3
Categories	Incident Occurrences	
V D Crime		
V BRobbery		
Robbery Common	1	
Malicious Damage to Property		
V B Housebreaking		
Housebreaking and theft	1	

• Orange recorded 6 incidents (7) reported the previous month – 63 proactive actions had to be conducted in this area:

Start Date: 01/06/2023 End Date: 30/06/2023



• Yellow recorded 12 incidents (4) reported the previous month – 12 proactive actions had to be conducted in this area:

Start Date: 01/06/2023 End Date: 30/06/2023

Incident Occurrences Categories V Crime Theft Ceneral Theft Attempted Theft 1 Theft from Motor Vehicle / Car parts 1 Theft of Motor Cycle 1 Robbery 2 Robbery Common Attempted Robbery 1 Armed Robbery 1 Malicious Damage to Property Housebreaking Housebreaking and theft business 1

Total Incidents: 12

June 2023

• Green recorded 1 incident (0) reported the previous month – 12 proactive actions had to be conducted in this area:

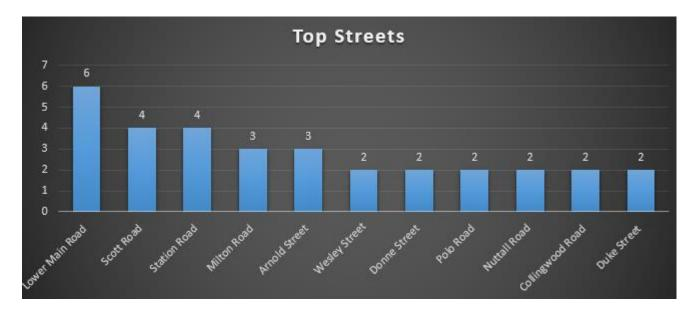
Start Date: 01/06/2023 End Date: 30/06/2023

	Total Incidents:
Categories	Incident Occurrences
V D Crime	
V Dreft	
Theft from Motor Vehicle / Car parts	

INCIDENTS BY STREET:

The incidents were scattered throughout the area. Streets that recorded more than one incident were not on the same day and occurred on separate days throughout the month.

Top streets by number of incidents:



We urge the community to increase their vigilance and to report any unusual or suspicious actions / movements of vehicles or people to help us keep Observatory safer.